NERC

Reliability and the Future of the Electricity Grid: A North American Bulk Power System Perspective

Mark Lauby, Senior Vice President and Chief Reliability Officer North American Electric Reliability Corporation (NERC) International Renewable Energy Agency (IRENA) Panama City, Panama October 28, 2016





About NERC: Mission

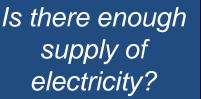


To ensure the reliability of the North American bulk power system

- NERC is an international, non-government Electric Reliability Organization (ERO) for North America
- Accountable to government regulators in North America
- Facilitate active stakeholder coordination and collaboration for reliability:
 - Develop and enforce reliability standards
 - Assess current and future reliability
 - Analyze system events and recommend improved practices



- The ability of the BPS to meet the electricity needs of end-use customers at all times.
 - Adequacy The ability of the bulk power system to supply the aggregate electrical demand and energy requirements of the customers at all times, taking into account scheduled and reasonably expected unscheduled outages of system elements.
 - Operating Reliability The ability of the bulk power system to withstand sudden disturbances such as electric short circuits or unanticipated loss of system elements from credible contingencies.



Is there enough supply of operational reliability and control?

Can the system operate under a variety of conditions?



- Complexity:
 - North American grid spans three countries, many regulatory jurisdictions
 - North American grid is owned and operated by ~2000 diverse entities:
 - $\circ~$ Multiple business and ownership models
 - Multiple market structures
 - Diverse operating conditions
- Reliability requires technical expertise, consistent rules, and coordination
- One electric reliability organization, with a singular focus on reliability









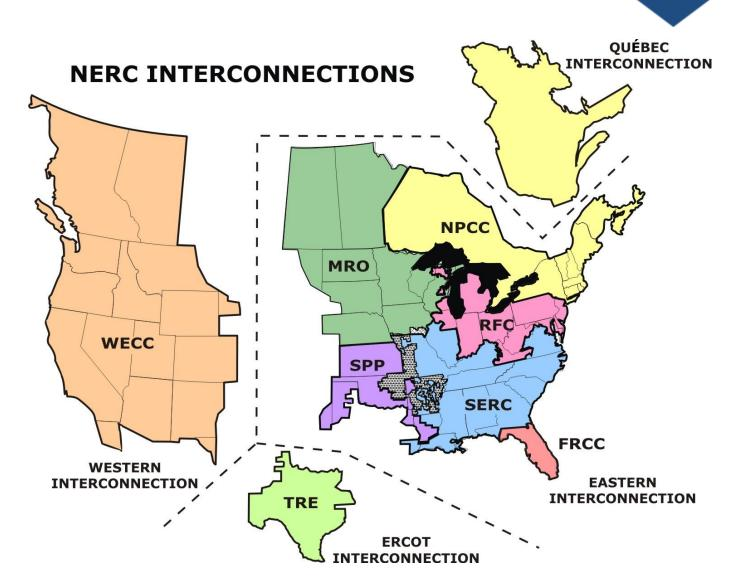
5

The North American Bulk Power System

Generation	Transmission	The second se
Over 5,000 plants	Over 483,000 circuit miles	Over 2,200,000 miles
Over 1,000,000 MW Total Peak Capacity	320 Transmission Operators	430 Distribution Providers
Peak Natural Gas Capacity – 42%	Over 2,000 Substations	Over 980,000 MW Peak Demand
Peak Coal Capacity – 27%	115kV – 735kV (AC), Some DC	<1% Peak Demand Annual Growth
Peak Renewables – 3%		~10 GW Solar PV
		RELIABILITY ACCOUNTABILITY



NERC Regions







The Changing Resource Mix





Changing Resource Mix

- Unprecedented shift in the resource mix occurring:
 - Renewable variable energy resources
 - Distributed energy resources
 - Distribution-centric resources
 - Micro- and smart-grids
 - Demand response technology
 - Just-in-time delivery of natural gas to fuel new generating capacity



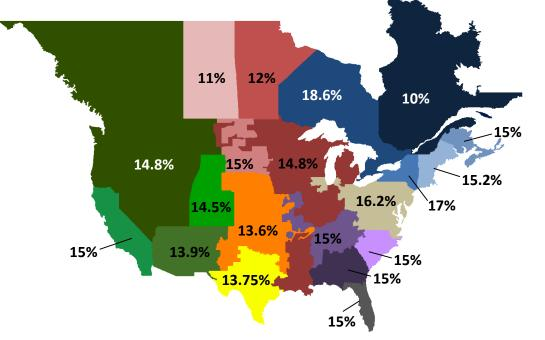
- Continent-wide trend **†** differing regionally only in magnitude
- Increased penetration of renewables driven by policies:
 - Regional portfolio standards (provincial, state, or federal)
 - Financial incentives: feed-in tariffs, investment and production tax credits
- Distributed energy resources (DER) also \uparrow , creating uncertainty
 - Some DER not visible or controllable (e.g., behind the meter)
 - System planning with DERs is more challenging



- Retirement/displacement of conventional generation
 - Variable energy resources
 - Rapid penetration of electronically-coupled resources
- Essential Reliability Services
 - Reduced inertia
 - Frequency Reponses
 - Voltage Support
 - Ramping and flexibility needs
- Rapid penetration of new loads
- System controls and protection coordination
- Modeling and simulation constraints
- Increasing interface with distribution-centric resources



• Reference Margin Level (Target): Determined by loss-of-load expectation (LOLE) studies (varies by Assessment Area)



Planning Reserve _____ [Available Capacity – Net Internal Demand] Margin (%) Net Internal Demand



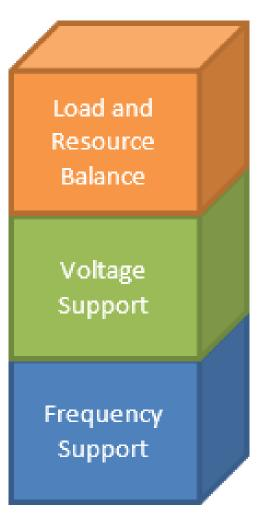


Essential Reliability Services





ERS Fundamentals



- "Building blocks" of physical capabilities
- Accentuated by resource changes
- Not all MWs are equal
- Some partly covered through ancillary services
- Accommodate local/regional needs






Essential Reliability Services Education


Framework Report

Abstract Document



<image><section-header><section-header><text><text><text><image>







- Potential for lower inertia with retirement of coal and oil-fired synchronous generators
- Higher penetration of renewables with potentially lower frequency response
- No assurance of adequate inertia or frequency response capability for some resource dispatch scenarios
- Trade-offs between inertia and Primary Frequency Response

Conservative approach

All resources should have frequency responsive capability to assure that frequency response is available for any resource dispatch.





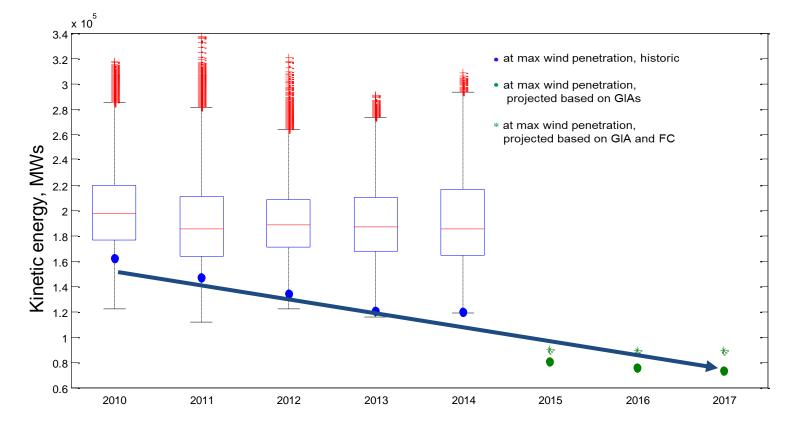
- Synchronous Inertial Response Interconnection level
- Initial Frequency deviation following largest contingency
- Synchronous Inertial Response Balancing Authority level
- Ramping capability
- Voltage performance
- Overall system reactive performance





Monitor Trends in Frequency

Synchronous inertia is declining......

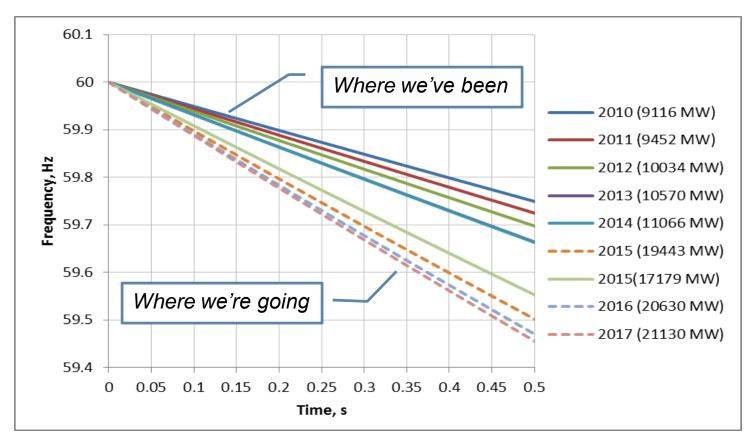


ERCOT Historic Kinetic Energy Boxplots (2010–2017)



Frequency Deviation

Decline in inertia \rightarrow Increase in Frequency Deviation



Calculated ERCOT System Frequency after 2750 MW Generation Trip (2010-2017)



- BAL-003 Standard
 - Does not guarantee performance for each event, measured by median performance
 - Provides consistent methods for measuring Frequency Response and determining the Frequency Bias Settings
- Asynchronous Resources
 - Modifying NERC Guidelines to include desired operating characteristics for all resources
 - Coordinating with IEEE on Standard 1547 for DER
 - Not currently required to have the capability to provide FR
- Planning
 - Frequency Response studies in the planning horizon



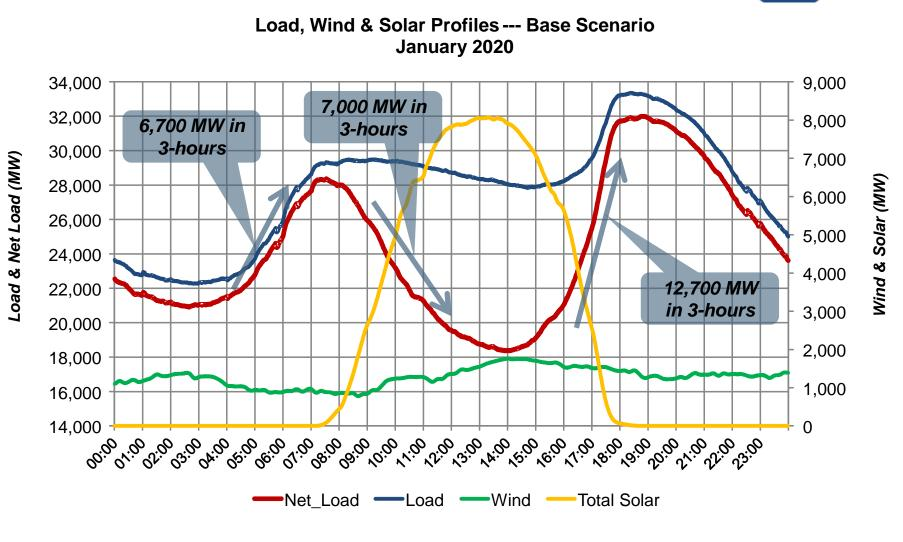


System Flexibility and Ramping





The Need For Flexibility: A Future, Not a Scenario

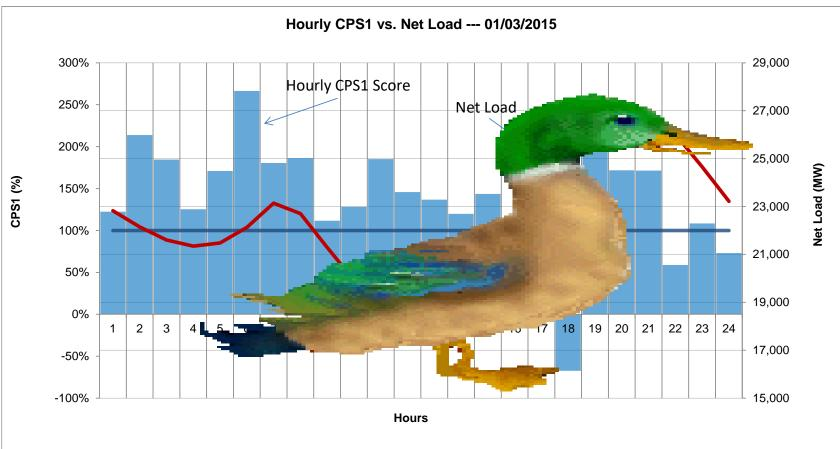


Slide 21 RELIABILITY | ACCOUNTABILITY



Hourly monitoring of CAISO's CPS1 Survey Found a Trend

CPS1 score dropped below 100% at steep evening upward net load ramps







Accommodating High Levels of Renewables





Reliably integrating these resources into the bulk power system will require significant changes to traditional methods used for system planning and operation

Forecasting

- Variable Fuels Must Be Used When Available
- Forecast is only information; operator must make informed decisions
- "It's the ramps, not the ripples"
- Methods for calculating expected on-peak capacity

Flexibility

- More Ancillary Services
- Larger Balancing Authorities
- Flexible Resources
 - Storage
 - PHEV
 - Leverage fuel diversity of other variable resources

Transmission

- Interconnect variable energy resources in remote areas
- Construct/site/permit transmission to deliver power across long distances



- No fundamental, technical barrier
- Evolution of transmission planning, system operating policy, market development and cross-border cooperation
- Solutions will be needed in the following areas:
 - Large balancing areas
 - Remove barriers to transmission
 - Need for forecasting
 - Grid codes
 - Dynamic models
 - Probabilistic planning methods
 - Incorporating need for flexibility in G&T planning
 - DSM and EV as sources of flexibility



- Every resource has operating constraints that reflect characteristics of fuel and technology
 - Conventional limitations
 - Start-up times & costs
 - Minimum run times
 - Operating ranges
 - Ramp rate limitations
 - Forced outages & contingencies



- Fuel supply characteristics matter... for gas, nuclear, wind, solar, etc.
- The challenge of Variable Energy Resources (VER) is a bit different, but not unique



- Inefficient VER dispatch
 - Using hour- or day-ahead forecasts
 - Lack of visibility and control
- Limited export and interchange capabilities
- Minority of generators dispatched or offering flexibility
 - Generation is self-scheduled or viewed as "can't touch"
 - Incentives discourage using/building flexibility
 - "Inflexible floor" pushes other generation out of dispatch and creates a min-gen situation when VER output is high

System-wide constraints may make it difficult to commit flexibility and maintain a robust dispatch stack, creating "ramp scarcity"



- Large system with diverse and dispersed generation fleet
- Majority of generators are dispatched every five minutes
- VER plants are efficiently dispatched (using a forecast that reflects their implicit resource characteristics)
- Generators (including VER) with "ride-through" capabilities
- Most generators (including VER) provide reactive support
- Even with a slow-ramping fleet (e.g., mostly coal plants), ramping is not a concern
 - Ramping capability actually increases during periods of high VER output because other units are backed down
 - More challenging when integrating distributed resources



Need for Transmission

High levels of variable generation will require significant transmission additions and reinforcements.

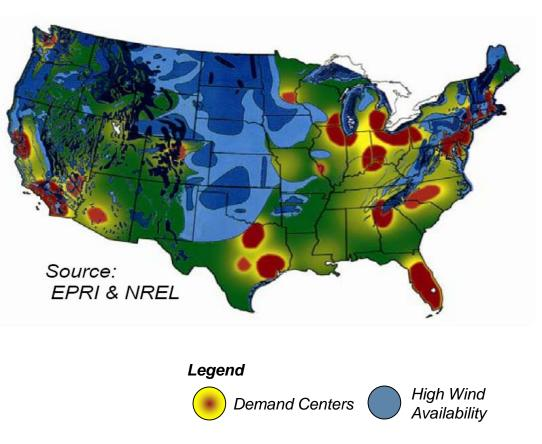
Challenge

Interconnect variable energy resources in remote areas

Smooth the variable generation output across a broad geographical region

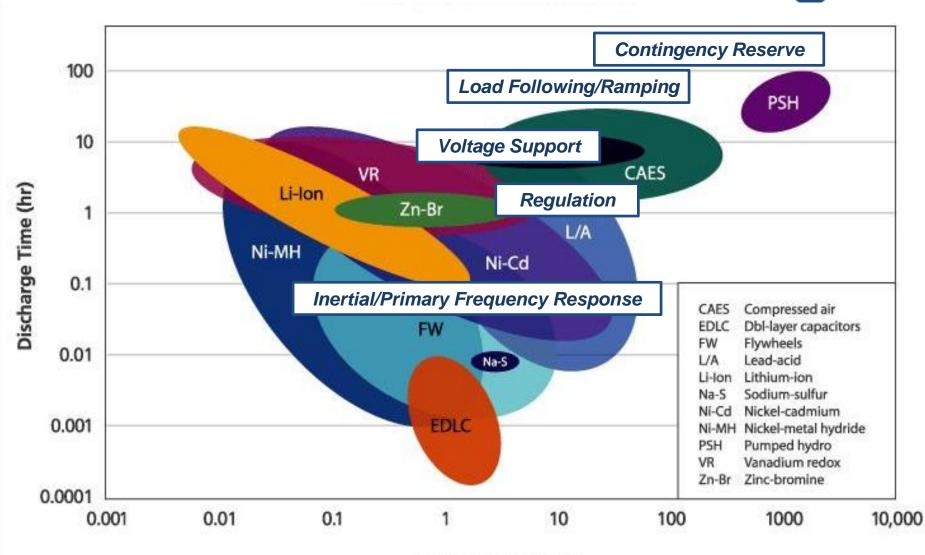
Deliver ramping capability and ancillary services.

Construct/site/permit transmission to deliver power across long distances.





Storage and Flexibility Functions



Rated Power (MW)





Distributed Generation





#3: Reliability Trends and Emerging Issues

Reliability Finding #3: Operators and planners face uncertainty with increased

levels of distributed energy resources and new technologies

2015LTRA

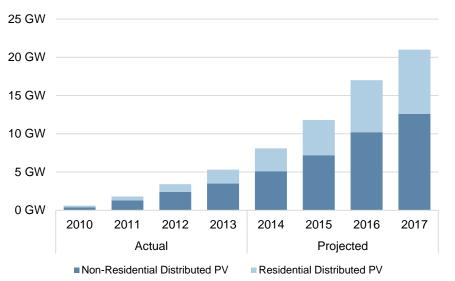
32

characteristics and control strategies in grid operations.

are contributing to changing

 NERC is establishing a Task Force focused on examination of reliability impacts of large amounts of DER on the BPS.

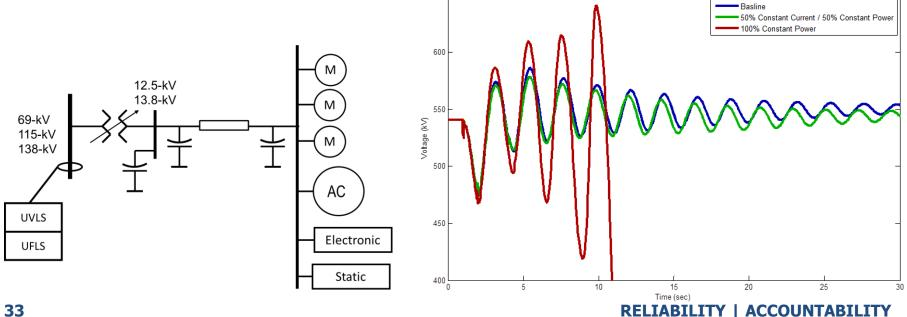
NERC





Changing Loads

- Load composition is changing
 - Electric vehicle charging
 - LED lighting
 - Variable speed drive motors
- This is changing fundamental assumptions for transmission system modeling

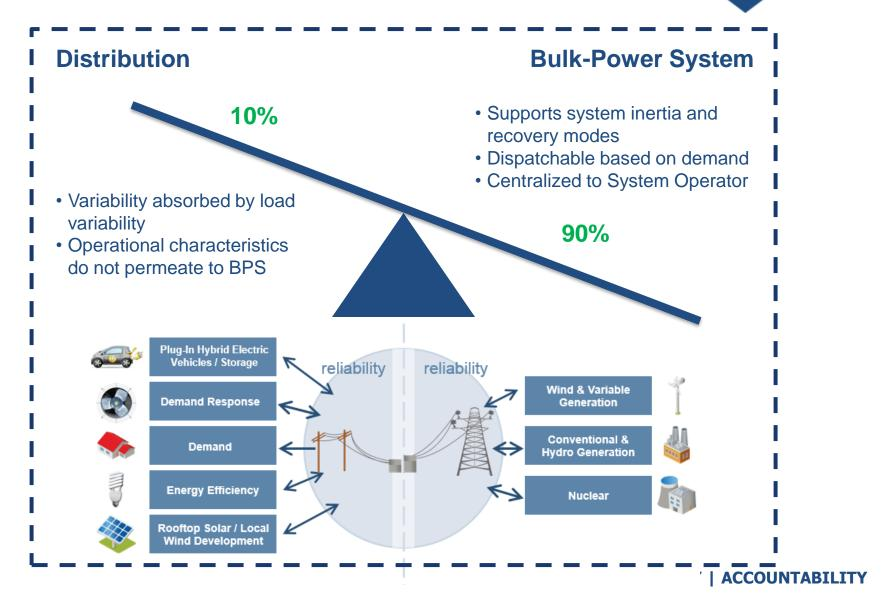




- Large-scale deployment of DER without adequate voltage and frequency tolerance will negatively affect bulk system reliability and performance
- Disconnections during a frequency event propels frequency decay
- Disturbances on the transmission grid can cause a wide-spread, automatic, and simultaneous shutdown of distributed resources
- IEEE 1547 inverter manufacturing standard for DERs

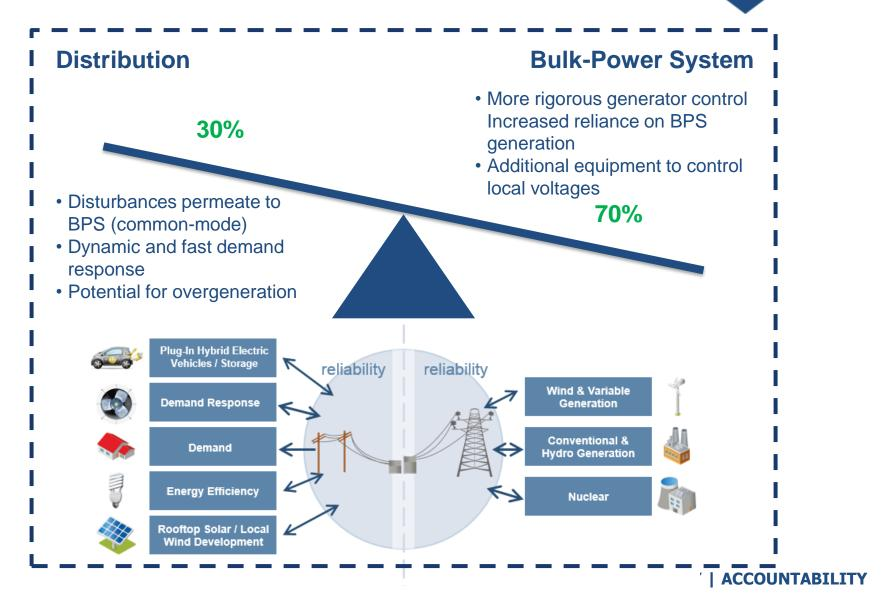


The Control Shift



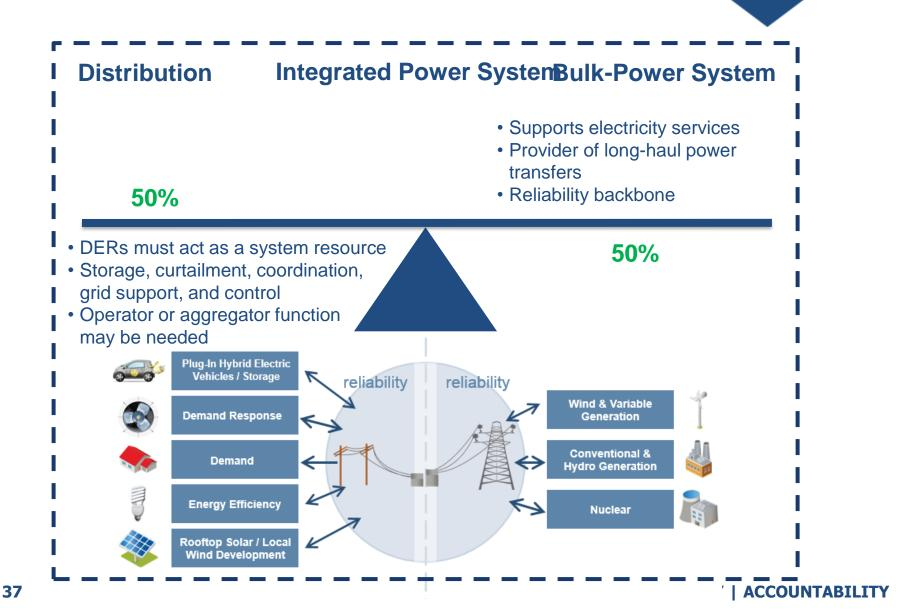


The Control Shift





The Control Shift





1

All new resources should have the capability to support voltage and frequency.

Monitoring of the ERS measures, investigation of trends, and use of recommended industry practices will serve as an early warning indicator to reliability concerns if issues are not addressed with suitable planning and engineering practices.

2

3

Further examination by NERC of the forecasting, visibility, and participation of DERs as an active part of the electric grid is needed.





Questions and Answers





• 2015 Long-Term Reliability Assessment

http://www.nerc.com/pa/RAPA/ra/Reliability%20Assessments%20DL/2015LTRA%20-%20Final%20Report.pdf

Essential Reliability Services Task Force Measures Framework Report

http://www.nerc.com/comm/Other/essntlrlbltysrvcstskfrcDL/ERSTF%20Framework%20Report%20-%20Final.pdf

- Essential Reliability Services Abstract (2-pager) http://www.nerc.com/comm/Other/essntlrlbltysrvcstskfrcDL/ERS%20Abstract%20Report%20Final.pdf
- The Basics of Essential Reliability Services (Multimedia Presentation) <a href="https://www.https://wwwwwwwwww.https://www.https://www.https://www.https://wwwwwwww.http
- Essential Reliability Services Task Force Website <u>http://www.nerc.com/comm/Other/Pages/Essential-Reliability-Services-Task-Force-(ERSTF).aspx</u>



Additional Information

NERC Reports on Accommodating High Levels of Variable Generation:

- DRAFT Joint NERC-CAISO Special Reliability Assessment: Maintaining Bulk Power System Reliability While Integrating Variable Energy Resources to Meet Renewable Portfolio Standards
- Performance of Distributed Energy Resources During and After System Disturbance
- Interconnection Requirements for Variable Generation, NERC, September 2012
- Potential Bulk System Reliability Impacts of Distributed Resources
- Methods to Model and Calculate Capacity Contributions of Variable Generation for Resource Adequacy Planning
- Ancillary Service and Balancing Authority Area Solutions to Integrate Variable Generation
- Operating Practices, Procedures, and Tools
- Potential Reliability Impacts of Emerging Flexible Resources
- Variable Generation Power Forecasting for Operations
- Standard Models for Variable Generation
- Flexibility Requirements and Potential Metrics for Variable Generation

NERC Reports on Accommodating and Increased Dependency on Natural Gas

- Primer (Phase I)
- Vulnerability Assessment (Phase II)

NERC Reliability Assessments (Long-Term and Seasonal)

http://www.nerc.com/pa/RAPA/ra/Pages/default.aspx